# **TOSHIBA**

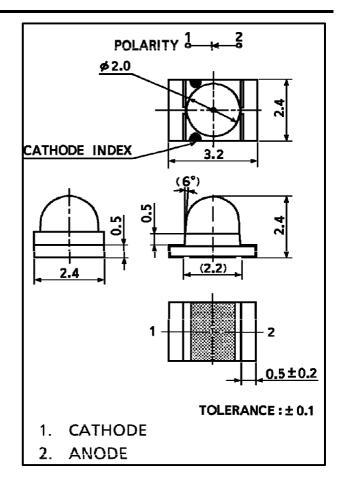
# Toshiba TLxE1005A SMT LEDs

#### **Features**

3.2 (L) x 2.4 (W) x 2.4 (H) mm 2 mm Lens-top type Reflow Soldering is possible Standard Embossed Taping 4 mm Pitch : T03 (1000 pcs/reel)

#### **Applications**

Portable Equipment Message Signboards High Intensity Backlight Battery–Driven Equipment



Series Line-Up

| Part Number | Color               | Material |  |  |  |  |  |  |  |  |
|-------------|---------------------|----------|--|--|--|--|--|--|--|--|
| TLOE1005A   | Ultra Bright Orange | InGaAIP  |  |  |  |  |  |  |  |  |
| TLRE1005A   | Ultra Bright Red    | InGaAIP  |  |  |  |  |  |  |  |  |
| TLYE1005A   | Ultra Bright Yellow | InGaAIP  |  |  |  |  |  |  |  |  |

Maximum Ratings (Ta=25°C)

| Part Number | Forward Current IF | Reverse Voltage<br>V <sub>R</sub> | Power Dissipation PD | Operating Temperature Topr | Storage Temperature T <sub>stg</sub> |
|-------------|--------------------|-----------------------------------|----------------------|----------------------------|--------------------------------------|
| TLOE1005A   | 25                 | 4                                 | 60.00                | −25 ~ <b>+</b> 80          | <b>−30 ~ 85</b>                      |
| TLRE1005A   | 25                 | 4                                 | 60.00                | −25 ~ <b>+</b> 80          | <b>−30 ~ 85</b>                      |
| TLYE1005A   | 25                 | 4                                 | 62.00                | -25 ~ <b>+</b> 80          | <b>−</b> 30 ~ 85                     |
| Unit        | mA                 | V                                 | mW                   | °C                         | °C                                   |

Company Headquarters 3 Norhway Lane North Latham, New York 12110 Toll Free: 800.984.5337 Fax: 518.785.4725



Fax: 714.850.9314

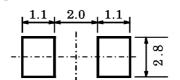


# Toshiba TLxE1005A SMT LEDs

Electrical and Optical Characteristics (Ta=25°C)

| Part<br>Number | <b>PWL nm</b> λP | Material | View<br>Angle | Luminous Intensity |        |      | Forward Voltage<br>V <sub>F</sub> |      |      |      | Rev Current |            |     |
|----------------|------------------|----------|---------------|--------------------|--------|------|-----------------------------------|------|------|------|-------------|------------|-----|
|                |                  |          | 2θ1/2         | min.               | typ.   | max. | IF@                               | min. | typ. | max. | IF@         | max.       | VR@ |
| TLOE1005A      | 612              | InGaAIP  | 44°           | 153.00             | 400.00 | -    | 20mA                              | -    | 1.95 | 2.40 | 20mA        | 50         | 4V  |
| TLRE1005A      | 644              | InGaAIP  | 44°           | 153.00             | 450.00 | _    | 20mA                              | -    | 1.85 | 2.40 | 20mA        | 50         | 4V  |
| TLYE1005A      | 590              | InGaAIP  | 44°           | 85.00              | 300.00 | -    | 20mA                              | -    | 2.10 | 2.50 | 20mA        | 50         | 4V  |
| -              | nm               | -        | deg           |                    | mcd    |      | -                                 |      | ٧    |      | -           | μ <b>A</b> | _   |

## • Recommended soldering pattern



Unit in mm

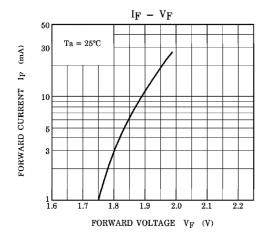
#### NOTICE:

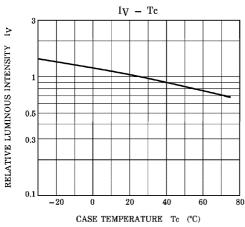
- TOSHIBA is continually working to improve the quality and reliability of its products. Nevertheless, semiconductor devices in general can malfunction or fail due to their inherent electrical sensitivity and vulnerability to physical stress. It is the responsibility of the buyer, when utilizing TOSHIBA products, to comply with the standards of safety in making a safe design for the entire system, and to avoid situations in which a malfunction or failure of such TOSHIBA products could cause loss of human life, bodily injury or damage to property.
- In developing your designs, please ensure that TOSHIBA products are used within specified operating ranges as set forth in the most recent TOSHIBA products specifications. Also, please keep in mind the precautions and conditions set forth in the "Handling Guide for Semiconductor Devices," or "TOSHIBA Semiconductor Reliability Handbook" etc..
- The TOSHIBA products listed in this document are intended for usage in general electronics applications (computer, personal equipment, office equipment, measuring equipment, industrial robotics, domestic appliances, etc.). These TOSHIBA products are neither intended nor warranted for usage in equipment that requires extraordinarily high quality and/or reliability or a malfunction or failure of which may cause loss of human life or bodily injury ("Unintended Usage"). Unintended Usage include atomic energy control instruments, airplane or spaceship instruments, transportation instruments, traffic signal instruments, combustion control instruments, medical instruments, all types of safety devices, etc.. Unintended Usage of TOSHIBA products listed in this document shall be made at the customer's own risk.
- Gallium arsenide (GaAs) is a substance used in the products described in this document. GaAs dust and fumes are toxic. Do not break, cut or pulverize the product, or use chemicals to dissolve them. When disposing of the products, follow the appropriate regulations. Do not dispose of the products with other industrial waste or with domestic garbage.
- The information contained herein is presented only as a guide for the applications of our products. No responsibility is assumed by TOSHIBA CORPORATION for any infringements of intellectual property or other rights of the third parties which may result from its use. No license is granted by implication or otherwise under any intellectual property or other rights of TOSHIBA CORPORATION or others.
- The information contained herein is subject to change without notice.



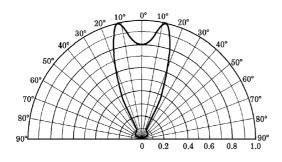
# Toshiba TLxE1005A SMT LEDs

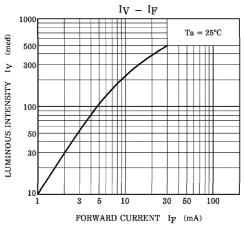
### **TLOE1005A Graphs**

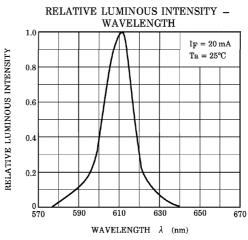


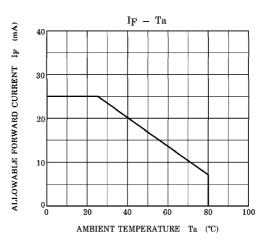










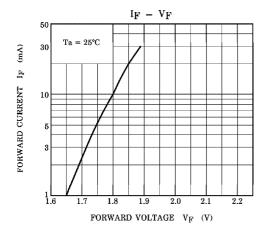


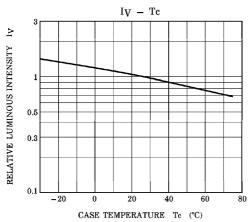
Company Headquarters 3 Norhway Lane North Latham, New York 12110 Toll Free: 800.984.5337 Fax: 518.785.4725

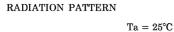


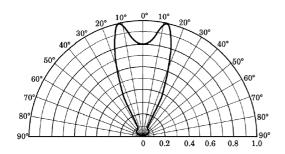
Web: www.marktechopto.com | Email: info@marktechopto.com

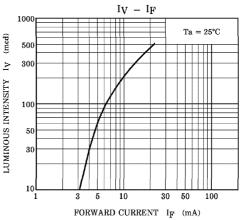
# **TLRE1005A Graphs**

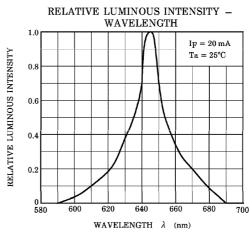


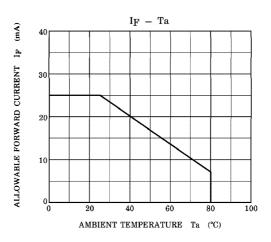












**Company Headquarters** 3 Norhway Lane North Latham, New York 12110 Toll Free: 800.984.5337 Fax: 518.785.4725

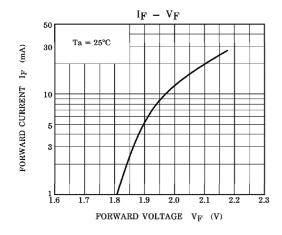


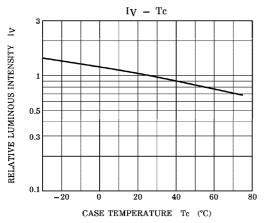
**West Coast Sales Office** 

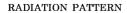
Web: www.marktechopto.com | Email: info@marktechopto.com

# Toshiba TLxE1005A SMT LEDs

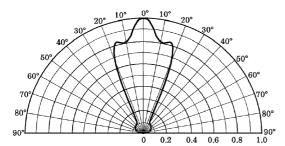
## **TLYE1005A Graphs**

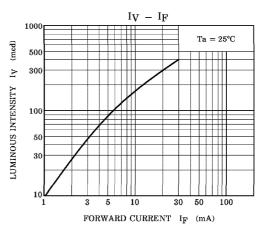


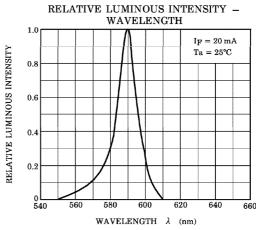


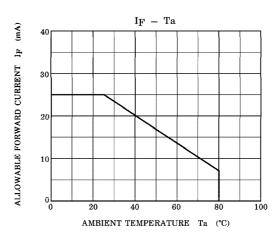


 $Ta = 25^{\circ}C$ 









Company Headquarters 3 Norhway Lane North Latham, New York 12110 Toll Free: 800.984.5337 Fax: 518.785.4725



West Coast Sales Office 950 South Coast Drive, Suite 265 Costa Mesa, California 92626 Toll Free: 800.984.5337 Fax: 714.850.9314